Using Principal Component Analysis to Better Understand Behavioral Measures and their Effects

School of Information and Library Science University of North Carolina at Chapel Hill



Anita Crescenzi



Jaime Arguello



Motivation

Important Questions in IIR

- How are search behaviors influenced by task characteristics?
 - developing tools to support users
- How do search behaviors influence post-task perceptions?
 - evaluating systems
 - behavioral measures \rightarrow search experience

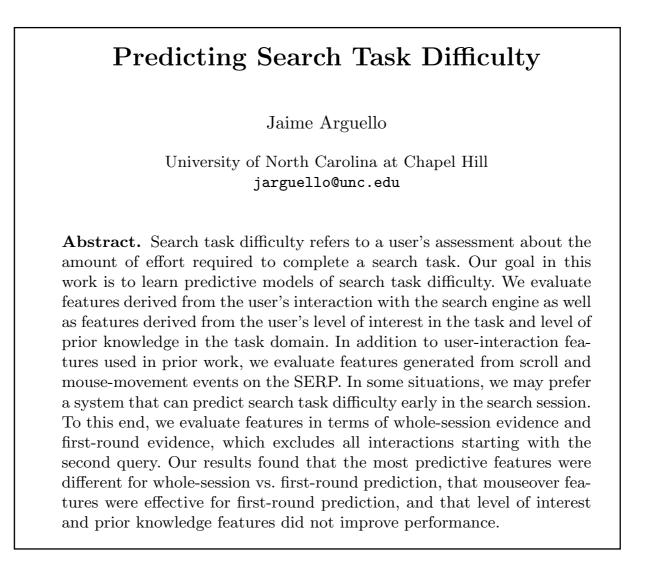
Prior Work

- How are search behaviors influenced by <u>task characteristics</u>?
 - Type: known-item vs. exploratory search
 - Goal: specific vs. amorphous
 - Product: factual vs. intellectual
 - Complexity: simple (memorization) vs. complex (evaluation/decision-making)

Prior Work

- How do search behaviors influence post-task perceptions?
 - Difficulty
 - Frustration
 - Time pressure
 - Engagement (intellectual and emotional investment)

 Compute a <u>wide-range</u> of behavioral measures and examine how they differ based on task characteristics or perceptions



- 44 behavioral measures derived from...
 - Queries
 - Clicks
 - Bookmarks
 - Mouseover events
 - Scroll events
 - Session duration

	Whole-Session .	Analysis
	easy	difficult
Query Features		
NumQueries	1.810(1.462)	2.373 (1.641)▲
AvgQueryLength	5.398(2.980)	5.779 (3.702)
NumQueryTerms	9.073 (8.251)	12.448 (10.333)▲
UniqueQueryTerms	6.504(3.666)	8.091 (5.039)▲
1 0 0	1.315(0.628)	1.471 (0.590) [▲]
TokenTypeRatio		
AvgStopwords		$0.204 \ (0.196)$
AvgNonStopwords	0.799(0.212)	0.796(0.196)
NumAOLQueries	0.286 (0.705)	0.295(0.731)
NumQuestionQueries	$0.286\ (0.573)$	0.336(0.625)
Click Features		
NumClicks	3.263(2.481)	4.618 (3.292)▲
AvgClicks	2.161(1.739)	2.425(2.033)
AvgClickRank	2.704(1.737)	3.701 (3.517)▲
AvgTimeToFirstClick		8.351 (7.062)
NumViews	2.815(2.055)	3.793 (2.623)▲
	1.901(1.507)	2.040(1.703)
AvgViewS		3.713 (3.499) [▲]
NumPageClicks		0.282 (0.937) [▲]
NumAbandon		0.378 (0.755)
PercentAbandon	0.078(0.178)	0.106 (0.196)
Bookmark Features		
NumBook	2.336(1.559)	2.722 (1.509)▲
AvgBook	1.620(1.258)	1.548(1.238)
AvgBookRank	2.713(1.865)	3.900 (3.793)▲
NumQueriesWithBook	1.359(0.790)	1.651 (0.905)▲
PercentQueriesWithBook	0.875 (0.229)	0.814 (0.257)
NumQueriesWithoutBook	0.451(1.020)	0.722 (1.205)
PercentQueresWithoutBook	0.125(0.229)	0.186 (0.257)
NumClicksWithoutBook	0.927 (1.521)	1.896 (2.821)▲
PercentClicksWithoutBook	0.184(0.242)	0.275 (0.279) [▲]
NumViewsWithoutBook		
	0.479(0.996)	1.071 (2.103)
PercentViewsWithoutBook	0.105(0.193)	0.176 (0.253)▲
Mouse Features		
TotalMouseovers	23.039(32.056)	42.602 (52.086)
AvgMouseovers	12.307(13.160)	16.185 (15.026)▲
MaxMouseover	5.734(5.229)	8.664 (7.845)▲
AvgMaxMouseovers	4.486 (3.346)	5.943 (4.432) [▲]
Scroll Features		
TotalScrollDistance	105.532 (161.087)	182.154 (244.690)
AvgScrollDistance	55.118 (83.464)	64.382 (74.730) [▲]
MaxScrollPosition	39.067 (44.027)	53.610 (45.904) [▲]
AvgMaxScrollPosition		34.635 (35.586)▲
Dwell-Time Features		
TotalDwell	100.577 (112.695)	91 984 (105 488)
AvgDwell	42.998 (50.161)	29.351 (26.185) *
Duration	193.596 (145.959)	223.964 (151.590) [▲]
Interest	2.838 (1.257)	2.635 (1.114)
Deine Kannels im Frat		-
Prior Knowledge Features	1 010 (0 00-)	1 004 (0 0 17)
PriorKnowledge	1.919(0.937)	1.834(0.845)
PriorSearch	1.437(0.786)	1.378(0.703)

- More query abandonment, more difficulty...
- Searchers don't like issuing queries that do not yield relevant results



		Whole-Session Analysis	
		easy difficult	_
	Query Featu NumQue	ures eries $1.810 (1.462)$ $2.373 (1.641)^{\blacktriangle}$ eries $1.820 (2.080)$ $5.770 (2.700)$	
Clic	k Features		
	NumClicks	3.263(2.481)	4.618 (3.292)
	AvgClicks	2.161 (1.739)	2.425 (2.033)
Av		2.704(1.737)	3.701 (3.517) [▲]
AvgTimeT	oFirstClick	8.613 (8.278)	8.351 (7.062)
-	NumViews	2.815(2.055)	3.793 (2.623) [▲]
	AvgViews	1.901(1.507)	2.040 (1.703)
Av	gViewRank	2.697(1.795)	3.713 (3.499)
Num	PageClicks	0 092 (0 450)	0 282 (0 937) ^
Nu	ımAbandon	0.294(0.779)	0.378 (0.755)*
Perce	entAbandon	0.078 (0.178)	0.106 (0.196) [▲]

 NumViewsWithoutBook
 0.479 (0.996) 1.071 $(2.103)^4$

 PercentViewsWithoutBook
 0.105 (0.193) 0.176 $(0.253)^4$

Mouse Features TotalMouseovers AvgMouseovers MaxMouseover AvgMaxMouseovers	$\begin{array}{c} 12.307 \\ 5.734 \\ (5.229) \end{array}$	$42.602 (52.086)^{\bigstar}$ $16.185 (15.026)^{\bigstar}$ $8.664 (7.845)^{\bigstar}$ $5.943 (4.432)^{\bigstar}$
Scroll Features TotalScrollDistance AvgScrollDistance MaxScrollPosition AvgMaxScrollPosition	55.118 (83.464) 39.067 (44.027)	182.154 (244.690) ▲ 64.382 (74.730) ▲ 53.610 (45.904) ▲ 34.635 (35.586) ▲
0	42.998 (50.161)	29.351 (26.185)
Interest	193.596 (145.959) 2.838 (1.257)	223.964 (151.590) [▲] 2.635 (1.114)
Prior Knowledge Features PriorKnowledge PriorSearch	$\begin{array}{c} 1.919 \ (0.937) \\ 1.437 \ (0.786) \end{array}$	$\begin{array}{c} 1.834 \ (0.845) \\ 1.378 \ (0.703) \end{array}$

- More queries, more difficulty...
- Searchers don't like issuing queries?



	Whole-Session Analysis		
	easy	difficult	
Query Features			
NumQueries	1.810(1.462)	2.373 (1.641) [▲]	

Query Features		
NumQueries	1.810(1.462)	2.373 (1.641)
AvgQueryLength	5.398(2.980)	5.779(3.702)
NumQueryTerms	9.073(8.251)	12.448 (10.333)▲
UniqueQueryTerms	6.504(3.666)	8.091 (5.039)
TokenTypeRatio	1.315(0.628)	1.471 (0.590)
AvgStopwords	0.201(0.212)	0.204(0.196)
AvgNonStopwords	0.799(0.212)	0.796 (0.196)
NumAOLQueries	0.286(0.705)	0.295(0.731)
NumQuestionQueries	0.286(0.573)	0.336(0.625)

NumViewsWithoutBook	0.479 (0.996)	1.071 (2.103)
PercentViewsWithoutBook		0.176 (0.253)
	(0.200 (0.200)	(0.200)
Mouse Features		
TotalMouseovers	23.039(32.056)	42.602 (52.086)▲
	12.307(13.160)	
	5.734 (5.229)	
AvgMaxMouseovers		5.943 (4.432)▲
	11100 (01010)	0.010 (1.102)
Scroll Features		
TotalScrollDistance	105.532(161.087)	182.154 (244.690)
AvgScrollDistance		
MaxScrollPosition		
AvgMaxScrollPosition		
Dwell-Time Features		
TotalDwell	100.577 (112.695)	91.984 (105.488)
	42.998 (50.161)	
8		()
Duration	193.596 (145.959)	223.964 (151.590)▲
Interest	2.838(1.257)	2.635(1.114)
Prior Knowledge Features		
	1.919(0.937)	1.834(0.845)
	1.437(0.786)	1.378 (0.703)
	. ()	- (- · · · · /

- What underlying phenomena are queries capturing?
 - Abandonment?
 - More information?
 - Engagement?



		Whole-Session Analysis		
_		easy	difficult	
	Query Features			
	NumQueries		2.373 (1.641) [▲]	

Query Features		
NumQueries	1.810(1.462)	2.373 (1.641)
AvgQueryLength	5.398(2.980)	5.779(3.702)
NumQueryTerms	9.073(8.251)	12.448 (10.333)
UniqueQueryTerms	6.504(3.666)	8.091 (5.039)▲
TokenTypeRatio	1.315(0.628)	1.471 (0.590)▲
AvgStopwords		0.204 (0.196)
AvgNonStopwords	0.799 (0.212)	0.796 (0.196)
NumAOLQueries	0.286 (0.705)	0.295(0.731)
NumQuestionQueries	0.286 (0.573)	0.336 (0.625)

NumViewsWithoutBook	0.479 (0.996)	1.071 (2.103)
PercentViewsWithoutBook		0.176 (0.253)
Mouse Features		
TotalMouseovers	23.039 (32.056)	42.602 (52.086)▲
	12.307 (13.160)	
	5.734 (5.229)	
AvgMaxMouseovers		5.943 (4.432)▲
0		
Scroll Features		
TotalScrollDistance	105.532(161.087)	182.154 (244.690)
AvgScrollDistance	55.118 (83.464)	64.382 (74.730) [▲]
MaxScrollPosition	39.067 (44.027)	53.610 (45.904) [▲]
AvgMaxScrollPosition		
Dwell-Time Features		
	100.577 (112.695)	
AvgDwell	42.998(50.161)	29.351 (26.185) *
Duration	193.596 (145.959)	223.964 (151.590)▲
Interest	2.838 (1.257)	2.635(1.114)
Prior Knowledge Features		
PriorKnowledge	1.919(0.937)	1.834(0.845)
PriorSearch	1.437(0.786)	1.378(0.703)

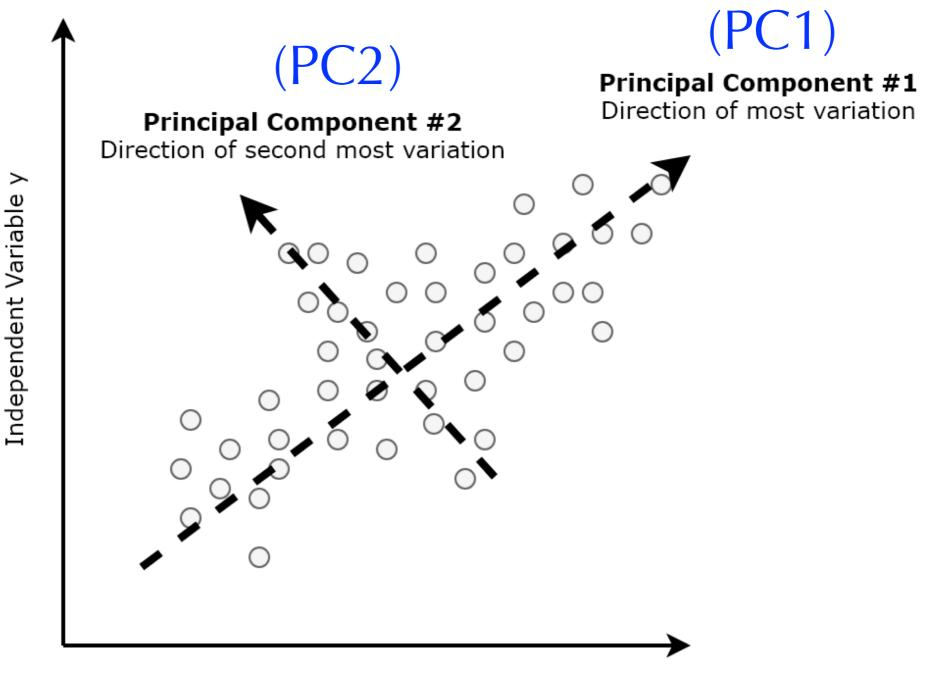
This paper

- Using principal component analysis (PCA) to understand:
- The behavioral phenomena captured by behavioral measures
- The influence of behavioral phenomena on perceptions
 - workload
 - difficulty
 - time pressure
 - factors of user engagement
 - knowledge gains

What is PCA?

- A common dimensionality reduction technique
- Clustering groups datapoints
- PCA groups measures/features used to "represent" datapoints
- The ith principal component is a variance-maximizing direction that is orthogonal to all previous (i-l) components

What is PCA?



Independent Variable x

Dimensionality reduction achieved by representing the data using only PC1

Secondary Analysis of Data From Three Studies (Studies 1-3)

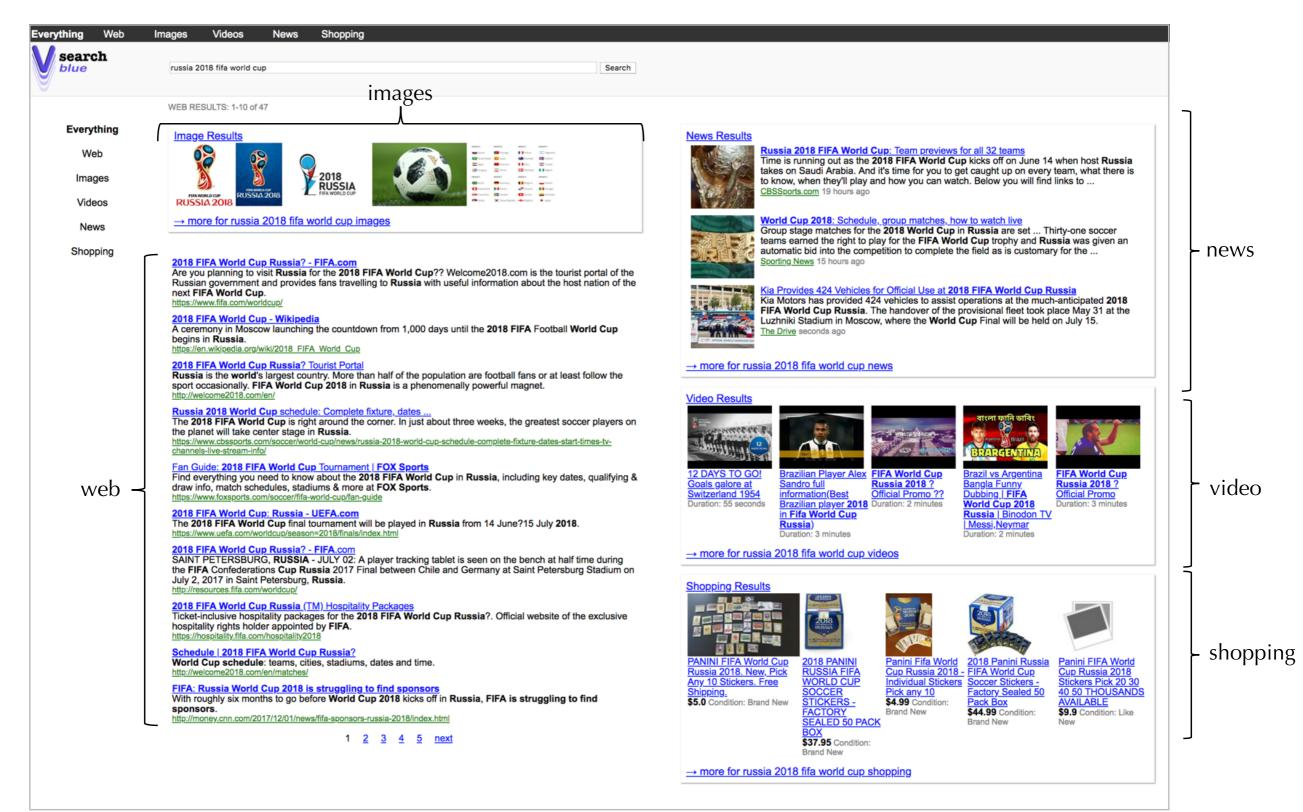
• Common objective: bookmark pages relevant to the task

	System	Task -Type	Minimum #	Time
	Manipulation	Manipulation	Bookmarks	Constraint
Study I		\bigotimes		
Study 2	\bigotimes		\bigotimes	\bigotimes
Study 3	\bigotimes		\bigotimes	\bigotimes

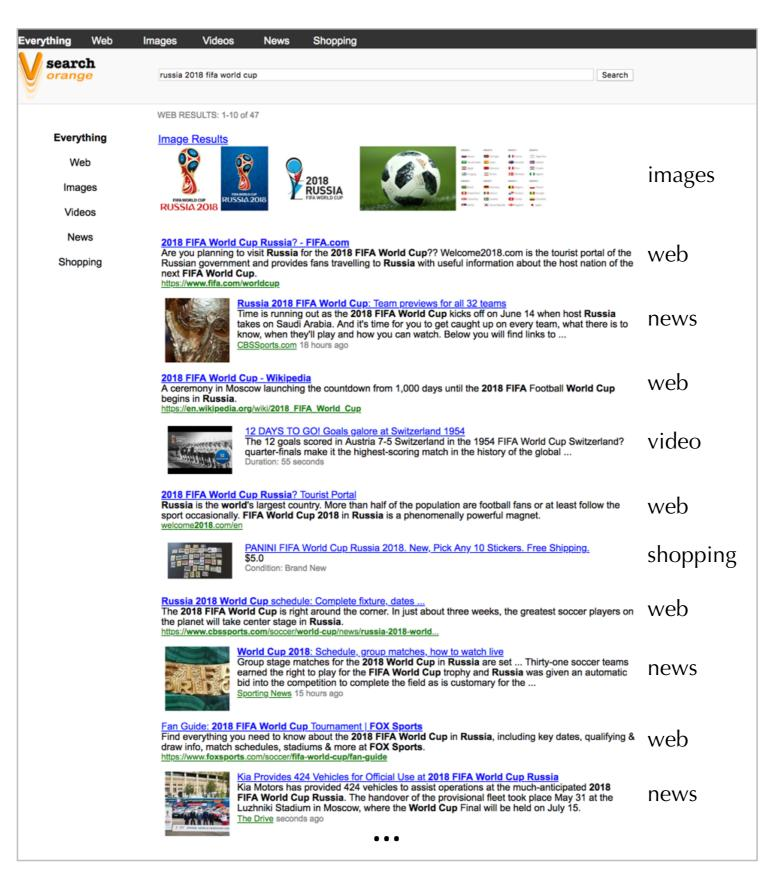
Study 1 [Arguello et al., TOIS 2019]

- Laboratory study
- 32 participants each completed 4 tasks of the same type
- Two aggregated search layouts: blocked vs. blended
- Bookmark <u>at least 10 pages</u> in 15 minutes
- Post-task perception(s):
 - workload

Layout Conditions: Blocked



Layout Conditions: Blended (Truncated)



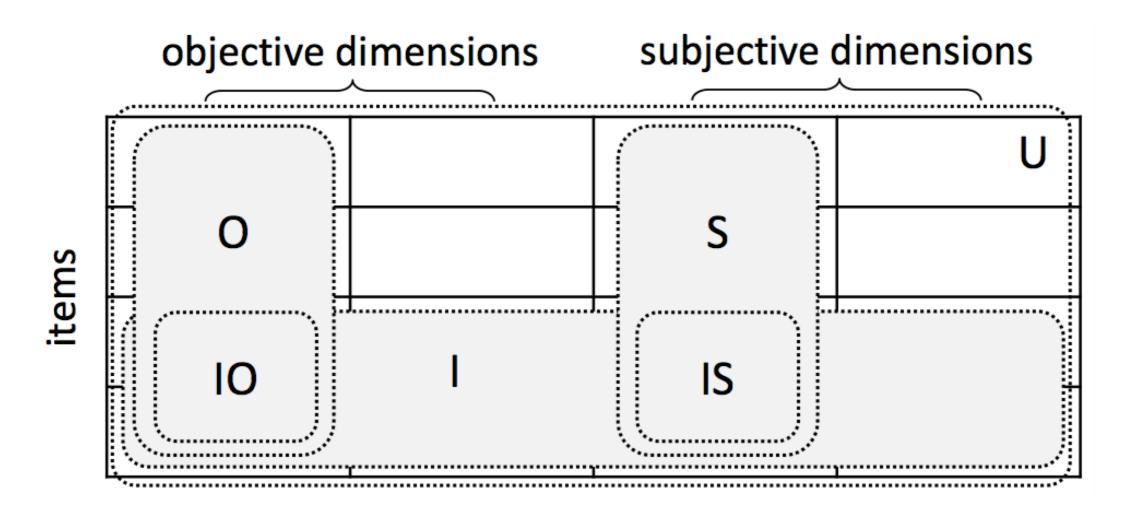
Study 2 [Capra et al., SIGIR 2018]



- 144 participants each completed 6 tasks of <u>different types</u>
- Same search interface
- No minimum bookmarks, no time limit
- Post-task perceptions of <u>user engagement</u>:
 - Focused attention: felt immersed, lost track of time
 - Reward: effort + success
 - Aesthetic appeal
 - Perceived usability

Study 2 [Capra et al., SIGIR 2018]

- Comparative tasks: comparing items along dimensions
- Manipulated constraints specified in the task description
- Tasks with a specified dimension were more difficult



Study 3 [Arguello ECIR 2014]



- 20 tasks of varying levels of cognitive complexity
- Each task completed by 30 participants
- $20 \times 30 = 600$ search sessions
- Same search interface
- No minimum bookmarks, no time limit
- Post-task perception(s):
 - Difficulty
 - Time pressure
 - Knowledge gains

Study 3 [Arguello ECIR 2014]

- Cognitive task complexity: mental activities central to the task:
 - Remember: memorize, regurgitate
 - Understand: internalize, summarize, exemplify
 - Analyze: compare, contrast, differentiate
 - Evaluate: judge, critique, prioritize
 - Create: create something new

- 1. Queries
- 2. Avg. query length
- 3. Question queries
- 4. Queries w/o bookmarks
- 5. Queries w/o clicks
- 6. Queries w/o scrolls
- 7. Queries w/o mouseovers
- 8. Quick reformulations
- 9. Repeated intent queries
- 10. Bookmarks
- 11. Clicks
- 12. Views
- 13. Clicks w/o bookmarks
- 14. Views w/o bookmarks
- 15. Avg. click rank
- 16. Avg. view rank
- 17. Avg. bookmark rank
- 18. Paginations

- **19.** Scroll distance
- 20. Mouseovers
- 21. Avg. mouseover rank
- 22. Mouseovers w/o clicks
- 23. Avg. query-to-click time
- 24. Time to 1st click
- 25. Time to 1st bookmark
- 26. Avg. landing pg. dwell time
- 27. Tot. landing pg. dwell time
- 28. Avg. time b/w events
- 29. Completion time
- 30. Unique queries
- 31. Unique query terms
- 32. Unique URLs clicked

- 1. Queries
- 2. Avg. query length
- 3. Question queries
- 4. Queries w/o bookmarks
- 5. Queries w/o clicks
- 6. Queries w/o scrolls
- 7. Queries w/o mouseovers
- 8. Quick reformulations
- 9. Repeated intent queries
- 10. Bookmarks
- 11. Clicks
- 12. Views
- 13. Clicks w/o bookma
- 14. Views w/o bookma
- 15. Avg. click rank
- 16. Avg. view rank
- 17. Avg. bookmark ran
- 18. Paginations

- 19. Scroll distance
- 20. Mouseovers
- 21. Avg. mouseover rank
- 22. Mouseovers w/o clicks
- 23. Avg. query-to-click time
- 24. Time to 1st click
- 25. Time to 1st bookmark
- 26. Avg. landing pg. dwell time
- 27. Tot. landing pg. dwell time
- 28. Avg. time b/w events

Querying behavior

- 1. Queries
- 2. Avg. query length
- 3. Question queries
- 4. Queries w/o bookmarks
- 5. Queries w/o clicks
- 6. Queries w/o scrolls
- 7. Queries w/o mouseovers
- 8. Quick reformulations
- 9. Repeated intent queries
- 10. Bookmarks
- 11. Clicks
- 12. Views
- 13. Clicks w/o bookma
- 14. Views w/o bookma
- 15. Avg. click rank
- 16. Avg. view rank
- 17. Avg. bookmark ran
- 18. Paginations

- 19. Scroll distance
- 20. Mouseovers
- 21. Avg. mouseover rank
- 22. Mouseovers w/o clicks
- 23. Avg. query-to-click time
- 24. Time to 1st click
- 25. Time to 1st bookmark
- 26. Avg. landing pg. dwell time
- 27. Tot. landing pg. dwell time
- 28. Avg. time b/w events

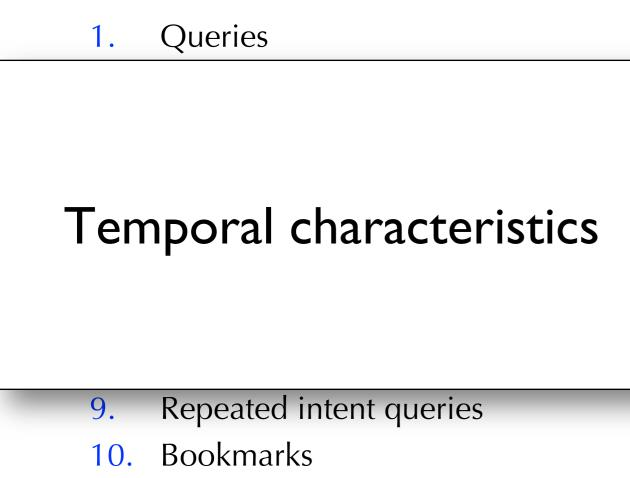
Bookmarks

1. Queries

SERP-level interactions

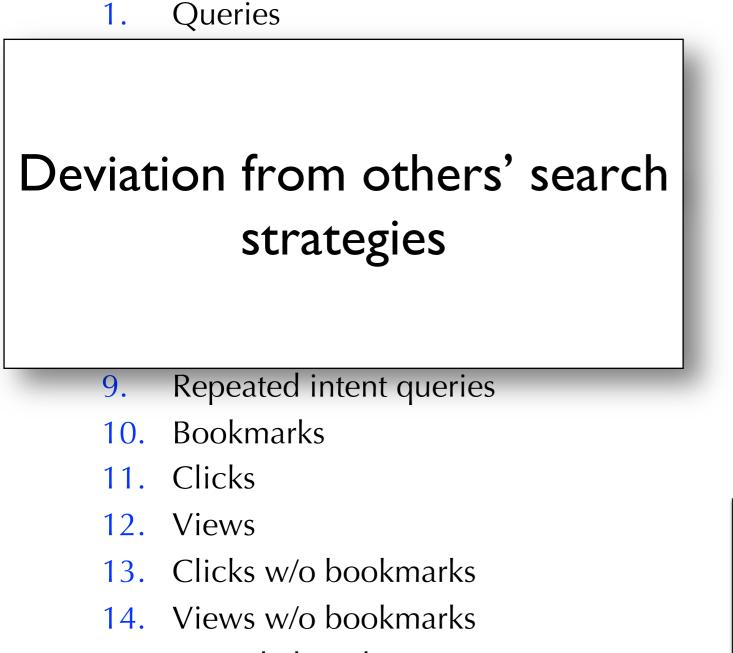
- 9. Repeated intent queries
- 10. Bookmarks
- 11. Clicks
- 12. Views
- 13. Clicks w/o bookmarks
- 14. Views w/o bookmarks
- 15. Avg. click rank
- 16. Avg. view rank
- 17. Avg. bookmark rank
- 18. Paginations

- 19. Scroll distance
- 20. Mouseovers
- 21. Avg. mouseover rank
- 22. Mouseovers w/o clicks
- 23. Avg. query-to-click time
- 24. Time to 1st click
- 25. Time to 1st bookmark
- 26. Avg. landing pg. dwell time
- 27. Tot. landing pg. dwell time
- 28. Avg. time b/w events
- 29. Completion time
- 30. Unique queries
- 31. Unique query terms
- 32. Unique URLs clicked



- 11. Clicks
- 12. Views
- 13. Clicks w/o bookmarks
- 14. Views w/o bookmarks
- 15. Avg. click rank
- 16. Avg. view rank
- 17. Avg. bookmark rank
- 18. Paginations

- 19. Scroll distance
- 20. Mouseovers
- 21. Avg. mouseover rank
- 22. Mouseovers w/o clicks
- 23. Avg. query-to-click time
- 24. Time to 1st click
- 25. Time to 1st bookmark
- 26. Avg. landing pg. dwell time
- 27. Tot. landing pg. dwell time
- 28. Avg. time b/w events
- 29. Completion time
- 30. Unique queries
- 31. Unique query terms
- 32. Unique URLs clicked



- 15. Avg. click rank
- 16. Avg. view rank
- 17. Avg. bookmark rank
- 18. Paginations

- 19. Scroll distance
- 20. Mouseovers
- 21. Avg. mouseover rank
- 22. Mouseovers w/o clicks
- 23. Avg. query-to-click time
- 24. Time to 1st click
- 25. Time to 1st bookmark
- 26. Avg. landing pg. dwell time
- 27. Tot. landing pg. dwell time
- 28. Avg. time b/w events
- 29. Completion time
- **30**. Unique queries
- 31. Unique query terms
- 32. Unique URLs clicked

PCA Decisions

- Eigen-decomposition of <u>covariance vs. correlation</u> matrix
- Choosing the number of components
- Choosing a rotation technique
- Combining measures into components

Results

- Using principal component analysis (PCA) to understand:
- The behavioral phenomena captured by behavioral measures
- The influence of behavioral phenomena on perceptions
 - workload
 - difficulty
 - time pressure
 - factors of user engagement
 - knowledge gains

Results: PCA output

• Component loadings are correlation values in the range [-1,+1]

	PC1 (AbandQs)	PC2 (AbandCs)	PC3 (DeepSERP)	PC4 (Pace)	PC5 (NLQs)	PC6 (SlowCs)
QueriesWOBooks	0.87	0.09	0.27	0.04	0.06	-0.03
QueriesWOClicks	0.86	-0.03	0.21	0.21	-0.04	0.02
Queries	0.85	0.16	0.10	-0.29	0.15	0.04
RepeatedIntentQs	0.85	0.14	0.24	-0.02	0.02	0.12
QuickReforms	0.83	0.00	0.09	-0.18	-0.20	-0.05
UniqueQueries	0.82	0.15	0.09	-0.16	0.37	0.00
QueriesWOMouse	0.71	0.02	-0.08	0.15	-0.16	-0.09
UniqueQueryTerms	0.62	0.04	-0.05	0.04	0.36	0.30
QueriesWOScrolls	0.60	0.16	-0.44	-0.33	-0.03	-0.04
Clicks	0.16	0.83	0.22	-0.37	0.07	-0.18
ClicksWOBooks	0.18	0.79	0.25	0.13	0.02	-0.24
UniqueURLs	0.04	0.76	0.08	-0.05	0.12	0.09
CompletionTime	0.05	0.57	0.08	0.53	0.08	0.34
MouseWOClicks	0.34	0.18	0.85	-0.11	0.14	0.06
Mouseovers	0.16	0.40	0.82	-0.09	0.07	-0.02
Paginations	-0.09	0.18	0.78	0.01	-0.09	0.10
ScrollDistance	0.36	-0.06	0.77	-0.03	0.22	0.12
AvgTimeBWEvents	-0.26	-0.05	-0.07	0.83	-0.03	0.31
Bookmarks	-0.02	0.27	-0.07	-0.78	-0.01	0.09
TimeToFirstBook	0.06	0.19	-0.17	0.70	-0.12	0.22
QuestionQueries	0.02	0.08	0.13	0.01	0.83	-0.08
AvgQueryLength	0.01	0.10	0.03	-0.09	0.82	0.10
TimeToFirstClick	0.04	-0.02	0.02	0.12	0.06	0.82
Avg1stClickTime	0.05	-0.13	0.34	0.30	-0.04	0.70

• 6-component solution explained 76% of the variance

	PC1 (AbandQs)	PC2 (AbandCs)	PC3 (DeepSERP)	PC4 (Pace)	PC5 (NLQs)	PC6 (SlowCs)
QueriesWOBooks	0.87	0.09	0.27	0.04	0.06	-0.03
QueriesWOClicks	0.86	-0.03	0.21	0.21	-0.04	0.02
Queries	0.85	0.16	0.10	-0.29	0.15	0.04
RepeatedIntentQs	0.85	0.14	0.24	-0.02	0.02	0.12
QuickReforms	0.83	0.00	0.09	-0.18	-0.20	-0.05
UniqueQueries	0.82	0.15	0.09	-0.16	0.37	0.00
QueriesWOMouse	0.71	0.02	-0.08	0.15	-0.16	-0.09
UniqueQueryTerms	0.62	0.04	-0.05	0.04	0.36	0.30
QueriesWOScrolls	0.60	0.16	-0.44	-0.33	-0.03	-0.04
Clicks	0.16	0.83	0.22	-0.37	0.07	-0.18
ClicksWOBooks	0.18	0.79	0.25	0.13	0.02	-0.24
UniqueURLs	0.04	0.76	0.08	-0.05	0.12	0.09
CompletionTime	0.05	0.57	0.08	0.53	0.08	0.34
MouseWOClicks	0.34	0.18	0.85	-0.11	0.14	0.06
Mouseovers	0.16	0.40	0.82	-0.09	0.07	-0.02
Paginations	-0.09	0.18	0.78	0.01	-0.09	0.10
ScrollDistance	0.36	-0.06	0.77	-0.03	0.22	0.12
AvgTimeBWEvents	-0.26	-0.05	-0.07	0.83	-0.03	0.31
Bookmarks	-0.02	0.27	-0.07	-0.78	-0.01	0.09
TimeToFirstBook	0.06	0.19	-0.17	0.70	-0.12	0.22
QuestionQueries	0.02	0.08	0.13	0.01	0.83	-0.08
AvgQueryLength	0.01	0.10	0.03	-0.09	0.82	0.10
TimeToFirstClick	0.04	-0.02	0.02	0.12	0.06	0.82
Avg1stClickTime	0.05	-0.13	0.34	0.30	-0.04	0.70

• AbandQs: query abandonment

	PC1	PC2	PC3	PC4	PC5	PC6
	(AbandQs)	(AbandCs)	(DeepSERP)	(Pace)	(NLQs)	(SlowCs)
QueriesWOBooks	0.87	0.09	0.27	0.04	0.06	-0.03
QueriesWOClicks	0.86	-0.03	0.21	0.21	-0.04	0.02
Queries	0.85	0.16	0.10	-0.29	0.15	0.04
RepeatedIntentQs	0.85	0.14	0.24	-0.02	0.02	0.12
QuickReforms	0.83	0.00	0.09	-0.18	-0.20	-0.05
UniqueQueries	0.82	0.15	0.09	-0.16	0.37	0.00
QueriesWOMouse	0.71	0.02	-0.08	0.15	-0.16	-0.09
UniqueQueryTerms	0.62	0.04	-0.05	0.04	0.36	0.30
QueriesWOScrolls	0.60	0.16	-0.44	-0.33	-0.03	-0.04
Clicks	0.16	0.83	0.22	-0.37	0.07	-0.18
ClicksWOBooks	0.18	0.79	0.25	0.13	0.02	-0.24
UniqueURLs	0.04	0.76	0.08	-0.05	0.12	0.09
CompletionTime	0.05	0.57	0.08	0.53	0.08	0.34
MouseWOClicks	0.34	0.18	0.85	-0.11	0.14	0.06
Mouseovers	0.16	0.40	0.82	-0.09	0.07	-0.02
Paginations	-0.09	0.18	0.78	0.01	-0.09	0.10
ScrollDistance	0.36	-0.06	0.77	-0.03	0.22	0.12
AvgTimeBWEvents	-0.26	-0.05	-0.07	0.83	-0.03	0.31
Bookmarks	-0.02	0.27	-0.07	-0.78	-0.01	0.09
TimeToFirstBook	0.06	0.19	-0.17	0.70	-0.12	0.22
QuestionQueries	0.02	0.08	0.13	0.01	0.83	-0.08
AvgQueryLength	0.01	0.10	0.03	-0.09	0.82	0.10
TimeToFirstClick	0.04	-0.02	0.02	0.12	0.06	0.82
Avg1stClickTime	0.05	-0.13	0.34	0.30	-0.04	0.70

• AbandCs: click abandonment

	PC1	PC2	PC3	PC4	PC5	PC6
	(AbandQs)	(AbandCs)	(DeepSERP)	(Pace)	(NLQs)	(SlowCs)
QueriesWOBooks	0.87	0.09	0.27	0.04	0.06	-0.03
QueriesWOClicks	0.86	-0.03	0.21	0.21	-0.04	0.02
Queries	0.85	0.16	0.10	-0.29	0.15	0.04
RepeatedIntentQs	0.85	0.14	0.24	-0.02	0.02	0.12
QuickReforms	0.83	0.00	0.09	-0.18	-0.20	-0.05
UniqueQueries	0.82	0.15	0.09	-0.16	0.37	0.00
QueriesWOMouse	0.71	0.02	-0.08	0.15	-0.16	-0.09
UniqueQueryTerms	0.62	0.04	-0.05	0.04	0.36	0.30
QueriesWOScrolls	0.60	0.16	-0.44	-0.33	-0.03	-0.04
Clicks	0.16	0.83	0.22	-0.37	0.07	-0.18
ClicksWOBooks	0.18	0.79	0.25	0.13	0.02	-0.24
UniqueURLs	0.04	0.76	0.08	-0.05	0.12	0.09
CompletionTime	0.05	0.57	0.08	0.53	0.08	0.34
MouseWOClicks	0.34	0.18	0.85	-0.11	0.14	0.06
Mouseovers	0.16	0.40	0.82	-0.09	0.07	-0.02
Paginations	-0.09	0.18	0.78	0.01	-0.09	0.10
ScrollDistance	0.36	-0.06	0.77	-0.03	0.22	0.12
AvgTimeBWEvents	-0.26	-0.05	-0.07	0.83	-0.03	0.31
Bookmarks	-0.02	0.27	-0.07	-0.78	-0.01	0.09
TimeToFirstBook	0.06	0.19	-0.17	0.70	-0.12	0.22
QuestionQueries	0.02	0.08	0.13	0.01	0.83	-0.08
AvgQueryLength	0.01	0.10	0.03	-0.09	0.82	0.10
TimeToFirstClick	0.04	-0.02	0.02	0.12	0.06	0.82
Avg1stClickTime	0.05	-0.13	0.34	0.30	-0.04	0.70

• **DeepSERP:** SERP exploration at low ranks

	PC1 (AbandQs)	PC2 (AbandCs)	PC3 (DeepSERP)	PC4 (Pace)	PC5 (NLQs)	PC6 (SlowCs)
QueriesWOBooks	0.87	0.09	0.27	0.04	0.06	-0.03
QueriesWOClicks	0.86	-0.03	0.21	0.21	-0.04	0.02
Queries	0.85	0.16	0.10	-0.29	0.15	0.04
RepeatedIntentQs	0.85	0.14	0.24	-0.02	0.02	0.12
QuickReforms	0.83	0.00	0.09	-0.18	-0.20	-0.05
UniqueQueries	0.82	0.15	0.09	-0.16	0.37	0.00
QueriesWOMouse	0.71	0.02	-0.08	0.15	-0.16	-0.09
UniqueQueryTerms	0.62	0.04	-0.05	0.04	0.36	0.30
QueriesWOScrolls	0.60	0.16	-0.44	-0.33	-0.03	-0.04
Clicks	0.16	0.83	0.22	-0.37	0.07	-0.18
ClicksWOBooks	0.18	0.79	0.25	0.13	0.02	-0.24
UniqueURLs	0.04	0.76	0.08	-0.05	0.12	0.09
CompletionTime	0.05	0.57	0.08	0.53	0.08	0.34
MouseWOClicks	0.34	0.18	0.85	-0.11	0.14	0.06
Mouseovers	0.16	0.40	0.82	-0.09	0.07	-0.02
Paginations	-0.09	0.18	0.78	0.01	-0.09	0.10
ScrollDistance	0.36	-0.06	0.77	-0.03	0.22	0.12
AvgTimeBWEvents	-0.26	-0.05	-0.07	0.83	-0.03	0.31
Bookmarks	-0.02	0.27	-0.07	-0.78	-0.01	0.09
TimeToFirstBook	0.06	0.19	-0.17	0.70	-0.12	0.22
QuestionQueries	0.02	0.08	0.13	0.01	0.83	-0.08
AvgQueryLength	0.01	0.10	0.03	-0.09	0.82	0.10
TimeToFirstClick	0.04	-0.02	0.02	0.12	0.06	0.82
Avg1stClickTime	0.05	-0.13	0.34	0.30	-0.04	0.70

• Pace: pace of interaction

	PC1	PC2	PC3	PC4	PC5	PC6
	(AbandQs)	(AbandCs)	(DeepSERP)	(Pace)	(NLQs)	(SlowCs)
QueriesWOBooks	0.87	0.09	0.27	0.04	0.06	-0.03
QueriesWOClicks	0.86	-0.03	0.21	0.21	-0.04	0.02
Queries	0.85	0.16	0.10	-0.29	0.15	0.04
RepeatedIntentQs	0.85	0.14	0.24	-0.02	0.02	0.12
QuickReforms	0.83	0.00	0.09	-0.18	-0.20	-0.05
UniqueQueries	0.82	0.15	0.09	-0.16	0.37	0.00
QueriesWOMouse	0.71	0.02	-0.08	0.15	-0.16	-0.09
UniqueQueryTerms	0.62	0.04	-0.05	0.04	0.36	0.30
QueriesWOScrolls	0.60	0.16	-0.44	-0.33	-0.03	-0.04
Clicks	0.16	0.83	0.22	-0.37	0.07	-0.18
ClicksWOBooks	0.18	0.79	0.25	0.13	0.02	-0.24
UniqueURLs	0.04	0.76	0.08	-0.05	0.12	0.09
CompletionTime	0.05	0.57	0.08	0.53	0.08	0.34
MouseWOClicks	0.34	0.18	0.85	-0.11	0.14	0.06
Mouseovers	0.16	0.40	0.82	-0.09	0.07	-0.02
Paginations	-0.09	0.18	0.78	0.01	-0.09	0.10
ScrollDistance	0.36	-0.06	0.77	-0.03	0.22	0.12
AvgTimeBWEvents	-0.26	-0.05	-0.07	0.83	-0.03	0.31
Bookmarks	-0.02	0.27	-0.07	-0.78	-0.01	0.09
TimeToFirstBook	0.06	0.19	-0.17	0.70	-0.12	0.22
QuestionQueries	0.02	0.08	0.13	0.01	0.83	-0.08
AvgQueryLength	0.01	0.10	0.03	-0.09	0.82	0.10
TimeToFirstClick	0.04	-0.02	0.02	0.12	0.06	0.82
Avg1stClickTime	0.05	-0.13	0.34	0.30	-0.04	0.70

• NLQs: natural language queries

	PC1	PC2	PC3	PC4	PC5	PC6
	(AbandQs)	(AbandCs)	(DeepSERP)	(Pace)	(NLQs)	(SlowCs)
QueriesWOBooks	0.87	0.09	0.27	0.04	0.06	-0.03
QueriesWOClicks	0.86	-0.03	0.21	0.21	-0.04	0.02
Queries	0.85	0.16	0.10	-0.29	0.15	0.04
RepeatedIntentQs	0.85	0.14	0.24	-0.02	0.02	0.12
QuickReforms	0.83	0.00	0.09	-0.18	-0.20	-0.05
UniqueQueries	0.82	0.15	0.09	-0.16	0.37	0.00
QueriesWOMouse	0.71	0.02	-0.08	0.15	-0.16	-0.09
UniqueQueryTerms	0.62	0.04	-0.05	0.04	0.36	0.30
QueriesWOScrolls	0.60	0.16	-0.44	-0.33	-0.03	-0.04
Clicks	0.16	0.83	0.22	-0.37	0.07	-0.18
ClicksWOBooks	0.18	0.79	0.25	0.13	0.02	-0.24
UniqueURLs	0.04	0.76	0.08	-0.05	0.12	0.09
CompletionTime	0.05	0.57	0.08	0.53	0.08	0.34
MouseWOClicks	0.34	0.18	0.85	-0.11	0.14	0.06
Mouseovers	0.16	0.40	0.82	-0.09	0.07	-0.02
Paginations	-0.09	0.18	0.78	0.01	-0.09	0.10
ScrollDistance	0.36	-0.06	0.77	-0.03	0.22	0.12
AvgTimeBWEvents	-0.26	-0.05	-0.07	0.83	-0.03	0.31
Bookmarks	-0.02	0.27	-0.07	-0.78	-0.01	0.09
TimeToFirstBook	0.06	0.19	-0.17	0.70	-0.12	0.22
QuestionQueries	0.02	0.08	0.13	0.01	0.83	-0.08
AvgQueryLength	0.01	0.10	0.03	-0.09	0.82	0.10
TimeToFirstClick	0.04	-0.02	0.02	0.12	0.06	0.82
Avg1stClickTime	0.05	-0.13	0.34	0.30	-0.04	0.70

• SlowCs: time to click

	PC1	PC2	PC3	PC4	PC5	PC6
	(AbandQs)	(AbandCs)	(DeepSERP)	(Pace)	(NLQs)	(SlowCs)
QueriesWOBooks	0.87	0.09	0.27	0.04	0.06	-0.03
QueriesWOClicks	0.86	-0.03	0.21	0.21	-0.04	0.02
Queries	0.85	0.16	0.10	-0.29	0.15	0.04
RepeatedIntentQs	0.85	0.14	0.24	-0.02	0.02	0.12
QuickReforms	0.83	0.00	0.09	-0.18	-0.20	-0.05
UniqueQueries	0.82	0.15	0.09	-0.16	0.37	0.00
QueriesWOMouse	0.71	0.02	-0.08	0.15	-0.16	-0.09
UniqueQueryTerms	0.62	0.04	-0.05	0.04	0.36	0.30
QueriesWOScrolls	0.60	0.16	-0.44	-0.33	-0.03	-0.04
Clicks	0.16	0.83	0.22	-0.37	0.07	-0.18
ClicksWOBooks	0.18	0.79	0.25	0.13	0.02	-0.24
UniqueURLs	0.04	0.76	0.08	-0.05	0.12	0.09
CompletionTime	0.05	0.57	0.08	0.53	0.08	0.34
MouseWOClicks	0.34	0.18	0.85	-0.11	0.14	0.06
Mouseovers	0.16	0.40	0.82	-0.09	0.07	-0.02
Paginations	-0.09	0.18	0.78	0.01	-0.09	0.10
ScrollDistance	0.36	-0.06	0.77	-0.03	0.22	0.12
AvgTimeBWEvents	-0.26	-0.05	-0.07	0.83	-0.03	0.31
Bookmarks	-0.02	0.27	-0.07	-0.78	-0.01	0.09
TimeToFirstBook	0.06	0.19	-0.17	0.70	-0.12	0.22
QuestionQueries	0.02	0.08	0.13	0.01	0.83	-0.08
AvgQueryLength	0.01	0.10	0.03	-0.09	0.82	0.10
TimeToFirstClick	0.04	-0.02	0.02	0.12	0.06	0.82
Avg1stClickTime	0.05	-0.13	0.34	0.30	-0.04	0.70

• Measure ambiguity: completion time

	PC1	PC2	PC3	PC4	PC5	PC6
	(AbandQs)	(AbandCs)	(DeepSERP)	(Pace)	(NLQs)	(SlowCs)
QueriesWOBooks	0.87	0.09	0.27	0.04	0.06	-0.03
QueriesWOClicks	0.86	-0.03	0.21	0.21	-0.04	0.02
Queries	0.85	0.16	0.10	-0.29	0.15	0.04
RepeatedIntentQs	0.85	0.14	0.24	-0.02	0.02	0.12
QuickReforms	0.83	0.00	0.09	-0.18	-0.20	-0.05
UniqueQueries	0.82	0.15	0.09	-0.16	0.37	0.00
QueriesWOMouse	0.71	0.02	-0.08	0.15	-0.16	-0.09
UniqueQueryTerms	0.62	0.04	-0.05	0.04	0.36	0.30
QueriesWOScrolls	0.60	0.16	-0.44	-0.33	-0.03	-0.04
Clicks	0.16	0.83	0.22	-0.37	0.07	-0.18
ClicksWOBooks	0.18	0.79	0.25	0.13	0.02	-0.24
UniqueURLs	0.04	0.76	0.08	-0.05	0.12	0.09
CompletionTime	0.05	0.57	0.08	0.53	0.08	0.34
MouseWOClicks	0.34	0.18	0.85	-0.11	0.14	0.06
Mouseovers	0.16	0.40	0.82	-0.09	0.07	-0.02
Paginations	-0.09	0.18	0.78	0.01	-0.09	0.10
ScrollDistance	0.36	-0.06	0.77	-0.03	0.22	0.12
AvgTimeBWEvents	-0.26	-0.05	-0.07	0.83	-0.03	0.31
Bookmarks	-0.02	0.27	-0.07	-0.78	-0.01	0.09
TimeToFirstBook	0.06	0.19	-0.17	0.70	-0.12	0.22
QuestionQueries	0.02	0.08	0.13	0.01	0.83	-0.08
AvgQueryLength	0.01	0.10	0.03	-0.09	0.82	0.10
TimeToFirstClick	0.04	-0.02	0.02	0.12	0.06	0.82
Avg1stClickTime	0.05	-0.13	0.34	0.30	-0.04	0.70

• 5-component solution explained 70% of the variance

	PC1	PC2	PC3	PC4	PC5
	(AbandQs)	(Effort)	(DeepSERP)	(Pace)	(NLQs)
QueriesWOClicks	0.94	0.10	0.07	0.08	0.03
QuickReforms	0.88	0.14	-0.01	-0.01	-0.03
QueriesWOBooks	0.86	0.38	0.06	0.13	0.05
Queries	0.82	0.52	-0.02	0.09	0.06
QueriesWOMouse	0.81	-0.11	0.13	0.04	-0.04
RepeatedIntentQs	0.79	0.46	0.04	0.11	0.06
QueriesWOScrolls	0.74	0.01	-0.14	-0.02	0.05
UniqueQueries	0.70	0.59	-0.06	0.05	0.04
Clicks	0.23	0.83	0.31	0.10	0.00
UniqueURLs	0.15	0.79	0.23	0.03	0.10
ClicksWOBooks	0.24	0.74	0.36	0.10	0.00
Mouseovers	0.28	0.71	0.34	0.13	-0.04
MouseWOClicks	0.39	0.68	0.43	0.10	0.04
ScrollDistance	0.22	0.68	0.45	0.17	0.06
Bookmarks	-0.02	0.55	-0.01	-0.03	-0.02
Paginations	0.13	0.53	0.64	0.08	0.08
AvgMouseRank	-0.06	0.26	0.86	0.03	0.00
AvgClickRank	-0.05	0.23	0.86	0.02	-0.05
AvgBookRank	-0.06	0.18	0.81	-0.01	-0.05
AvgTimeBWEvents	-0.10	-0.04	-0.02	0.89	0.06
CompletionTime	0.15	0.40	0.09	0.85	0.03
TimeToFirstBook	0.20	-0.01	0.08	0.82	-0.01
QuestionQueries	0.14	0.02	0.11	-0.04	0.84
AvgQueryLength	-0.13	-0.20	0.16	-0.01	0.78
Avg1stClickTime	-0.05	0.13	-0.16	0.20	0.26
TimeToFirstClick	0.01	0.01	-0.03	0.01	0.10
UniqueQueryTerms	0.44	0.35	-0.11	-0.06	0.36

40

• Effort: amount of information required by the task

	PC1	PC2	PC3	PC4	PC5
	(AbandQs)	(Effort)	(DeepSERP)	(Pace)	(NLQs)
QueriesWOClicks	0.94	0.10	0.07	0.08	0.03
QuickReforms	0.88	0.14	-0.01	-0.01	-0.03
QueriesWOBooks	0.86	0.38	0.06	0.13	0.05
Queries	0.82	0.52	-0.02	0.09	0.06
QueriesWOMouse	0.81	-0.11	0.13	0.04	-0.04
RepeatedIntentQs	0.79	0.46	0.04	0.11	0.06
QueriesWOScrolls	0.74	0.01	-0.14	-0.02	0.05
UniqueQueries	0.70	0.59	-0.06	0.05	0.04
Clicks	0.23	0.83	0.31	0.10	0.00
UniqueURLs	0.15	0.79	0.23	0.03	0.10
ClicksWOBooks	0.24	0.74	0.36	0.10	0.00
Mouseovers	0.28	0.71	0.34	0.13	-0.04
MouseWOClicks	0.39	0.68	0.43	0.10	0.04
ScrollDistance	0.22	0.68	0.45	0.17	0.06
Bookmarks	-0.02	0.55	-0.01	-0.03	-0.02
Paginations	0.13	0.53	0.64	0.08	0.08
AvgMouseRank	-0.06	0.26	0.86	0.03	0.00
AvgClickRank	-0.05	0.23	0.86	0.02	-0.05
AvgBookRank	-0.06	0.18	0.81	-0.01	-0.05
AvgTimeBWEvents	-0.10	-0.04	-0.02	0.89	0.06
CompletionTime	0.15	0.40	0.09	0.85	0.03
TimeToFirstBook	0.20	-0.01	0.08	0.82	-0.01
QuestionQueries	0.14	0.02	0.11	-0.04	0.84
AvgQueryLength	-0.13	-0.20	0.16	-0.01	0.78
Avg1stClickTime	-0.05	0.13	-0.16	0.20	0.26
TimeToFirstClick	0.01	0.01	-0.03	0.01	0.10
UniqueQueryTerms	0.44	0.35	-0.11	-0.06	0.36

• Measure ambiguity: number of queries

	PC1	PC2	PC3	PC4	PC5
	(AbandQs)	(Effort)	(DeepSERP)	(Pace)	(NLQs)
QueriesWOClicks	0.94	0.10	0.07	0.08	0.03
QuickReforms	0.88	0.14	-0.01	-0.01	-0.03
QueriesWOBooks	0.86	0.38	0.06	0.13	0.05
Queries	0.82	0.52	-0.02	0.09	0.06
QueriesWOMouse	0.81	-0.11	0.13	0.04	-0.04
RepeatedIntentQs	0.79	0.46	0.04	0.11	0.06
QueriesWOScrolls	0.74	0.01	-0.14	-0.02	0.05
UniqueQueries	0.70	0.59	-0.06	0.05	0.04
Clicks	0.23	0.83	0.31	0.10	0.00
UniqueURLs	0.15	0.79	0.23	0.03	0.10
ClicksWOBooks	0.24	0.74	0.36	0.10	0.00
Mouseovers	0.28	0.71	0.34	0.13	-0.04
MouseWOClicks	0.39	0.68	0.43	0.10	0.04
ScrollDistance	0.22	0.68	0.45	0.17	0.06
Bookmarks	-0.02	0.55	-0.01	-0.03	-0.02
Paginations	0.13	0.53	0.64	0.08	0.08
AvgMouseRank	-0.06	0.26	0.86	0.03	0.00
AvgClickRank	-0.05	0.23	0.86	0.02	-0.05
AvgBookRank	-0.06	0.18	0.81	-0.01	-0.05
AvgTimeBWEvents	-0.10	-0.04	-0.02	0.89	0.06
CompletionTime	0.15	0.40	0.09	0.85	0.03
TimeToFirstBook	0.20	-0.01	0.08	0.82	-0.01
QuestionQueries	0.14	0.02	0.11	-0.04	0.84
AvgQueryLength	-0.13	-0.20	0.16	-0.01	0.78
Avg1stClickTime	-0.05	0.13	-0.16	0.20	0.26
TimeToFirstClick	0.01	0.01	-0.03	0.01	0.10
UniqueQueryTerms	0.44	0.35	-0.11	-0.06	0.36

• 8-component solution explained 76% of the variance

	PC1 (AbandQs)	PC2 (AbandCs)	PC3 (DeepSERP)	PC4 (Pace)	PC5 (Effort)	PC6 (NLQs)	PC7 (SlowCs)
QueriesWOClicks	0.91	-0.05	0.12	0.01	0.03	0.06	0.08
QueriesWOBooks	0.91	0.27	0.03	0.01	0.05	0.00	0.08
QuickReforms	0.83	0.11	0.30	-0.02	0.03	-0.07	0.03
QuickReforms Queries	0.83	0.28	0.01	0.02	0.07	-0.07	0.08
QueriesWOScrolls	0.79	0.09	-0.13	-0.07	0.41	0.02	0.01
QueriesWOMouse	0.78	-0.02	0.05	0.03	-0.09	0.02	0.02
ClicksWOBooks	0.78	0.87	0.03	0.03	-0.01	-0.05	-0.08
ViewsWOBooks	0.10	0.87	0.14	0.12	-0.01	-0.03	-0.08
Clicks	0.10	0.75	0.33	0.09	-0.02	-0.04	-0.04
Views	0.18	0.69	0.34	0.00	0.41	-0.07	-0.10
AvgMouseRank	0.03	0.09	0.94	0.02	0.09	-0.07	0.11
AvgViewRank	-0.03	0.12	0.94	0.00	0.03	0.04	-0.06
AvgClickRank	0.00	0.08	0.93	0.05	0.03	0.09	-0.00
AvgBookRank	-0.03	0.07	0.93	0.00	0.04	0.07	-0.05
Paginations	0.13	0.10	0.92	0.00	0.02	-0.15	-0.03
Mouseovers	0.13	0.14 0.40	0.70	0.00	0.00	-0.13	0.19
MouseWOClicks	0.18				0.32		0.03
		0.26	0.63	0.03		-0.12	
AvgTimeBWEvents	-0.05	-0.14	0.02	0.89	-0.02	-0.03	0.13
AvgDwellTime	-0.06	-0.10	-0.04	0.88	-0.05	-0.01	-0.04
TotalDwellTime	0.00	0.32	0.18	0.74	0.25	-0.04	-0.07
TimeToFirstBook	0.15	0.31	0.04	0.74	-0.13	0.03	0.25
CompletionTime	0.17	0.42	0.31	0.60	0.45	-0.03	0.08
Bookmarks	0.03	0.17	0.37	-0.05	0.78	-0.06	-0.08
UniqueQueries	0.33	0.10	-0.07	0.06	0.65	-0.04	0.08
UniqueURLs	0.09	0.47	0.38	0.06	0.50	0.08	-0.01
QuestionQueries	0.18	-0.07	-0.02	-0.02	0.11	0.81	-0.04
AvgQueryLength	-0.11	0.06	0.00	-0.03	-0.19	0.80	0.04
TimeToFirstClick	0.28	-0.10	0.08	0.09	0.00	-0.01	0.85
Avg1stClickTime	-0.05	0.04	0.06	0.19	0.03	0.09	0.76
ScrollDistance	0.10	0.00	0.06	-0.04	-0.03	-0.08	0.71
UniqueQueryTerms	-0.01	0.29	0.01	-0.03	0.11	0.12	0.14

43

• Measure ambiguity: number of page views

	PC1 (AbandQs)	PC2 (AbandCs)	PC3 (DeepSERP)	PC4 (Pace)	PC5 (Effort)	PC6 (NLQs)	PC7 (SlowCs)
QueriesWOClicks	· · · /	-0.05	0.12	()	0.03	0.06	0.08
~	0.91			0.01			
QueriesWOBooks	0.90	0.27	0.03	0.05	0.05	0.00	0.03
QuickReforms	0.83	0.11	0.30	-0.02	0.07	-0.07	0.08
Queries	0.82	0.28	0.01	0.03	0.41	-0.02	0.01
QueriesWOScrolls	0.79	0.09	-0.13	-0.07	0.27	0.02	0.02
QueriesWOMouse	0.78	-0.02	0.05	0.03	-0.09	0.05	0.15
ClicksWOBooks	0.22	0.87	0.17	0.12	-0.01	-0.05	-0.08
ViewsWOBooks	0.10	0.87	0.14	0.09	-0.02	-0.04	-0.04
Clicks	0.18	0.75	0.33	0.06	0.41	-0.06	-0.10
Views	0.09	0.69	0.34	0.02	0.50	-0.07	-0.08
AvgMouseRank	0.05	0.12	0.94	0.06	0.09	-0.04	0.11
AvgViewRank	-0.03	0.08	0.93	0.05	0.03	0.09	-0.06
AvgClickRank	0.00	0.07	0.93	0.06	0.04	0.07	0.09
AvgBookRank	-0.03	0.10	0.92	0.05	0.02	0.10	-0.05
Paginations	0.13	0.14	0.76	0.00	0.06	-0.15	0.19
Mouseovers	0.18	0.40	0.71	0.05	0.32	-0.13	0.03
MouseWOClicks	0.33	0.26	0.63	0.03	0.32	-0.12	0.06
AvgTimeBWEvents	-0.05	-0.14	0.02	0.89	-0.02	-0.03	0.13
AvgDwellTime	-0.06	-0.10	-0.04	0.88	-0.05	-0.01	-0.04
TotalDwellTime	0.00	0.32	0.18	0.74	0.25	-0.04	-0.07
TimeToFirstBook	0.15	0.31	0.04	0.74	-0.13	0.03	0.25
CompletionTime	0.17	0.42	0.31	0.60	0.45	-0.03	0.08
Bookmarks	0.03	0.17	0.37	-0.05	0.78	-0.06	-0.08
UniqueQueries	0.33	0.10	-0.07	0.06	0.65	-0.04	0.08
UniqueURLs	0.09	0.47	0.38	0.06	0.50	0.08	-0.01
QuestionQueries	0.18	-0.07	-0.02	-0.02	0.11	0.81	-0.04
AvgQueryLength	-0.11	0.06	0.00	-0.03	-0.19	0.80	0.04
TimeToFirstClick	0.28	-0.10	0.08	0.09	0.00	-0.01	0.85
Avg1stClickTime	-0.05	0.04	0.06	0.19	0.03	0.09	0.76
ScrollDistance	0.10	0.00	0.06	-0.04	-0.03	-0.08	0.71
UniqueQueryTerms	-0.01	0.29	0.01	-0.03	0.11	0.12	0.14

44

Important Trends

- Search sessions are characterized by similar phenomena
 - Effort, AbandQs, AbandCs, DeepSERP, Pace, ...
- Some measures are more <u>ambiguous</u> than others
 - ► Study 1: completion time → AbandCs, Pace
 - ► Study 2: queries → AbandQs, Effort
 - ► Study 3: page views → AbandCs, Effort
- Experimental design can influence a measure's meaning
 - ► Study 1: bookmarks → Pace (<u>negative</u>)
 - ► Studies 3: bookmarks → Effort

Results

- Using principal component analysis (PCA) to understand:
- The behavioral phenomena captured by behavioral measures
- The influence of behavioral phenomena on perceptions
 - workload
 - difficulty
 - time pressure
 - factors of user engagement
 - knowledge gains

Combining Measures into Components

• Linear combination (after normalization)

	PC1	PC2	PC3		PC4	PC5	PC6
	(AbandQs)	 (AbandCs)	(DeepSERP)	(Pace)	(NLQs)	(SlowCs)
QueriesWOBooks	0.87	0.09	0.27		0.04	0.06	-0.03
QueriesWOClicks	0.86	-0.03	0.21		0.21	-0.04	0.02
Queries	0.85	0.16	0.10		-0.29	0.15	0.04
RepeatedIntentQs	0.85	0.14	0.24		-0.02	0.02	0.12
QuickReforms	0.83	0.00	0.09		-0.18	-0.20	-0.05
UniqueQueries	0.82	0.15	0.09		-0.16	0.37	0.00
QueriesWOMouse	0.71	0.02	-0.08		0.15	-0.16	-0.09
UniqueQueryTerms	0.62	0.04	-0.05		0.04	0.36	0.30
QueriesWOScrolls	0.60	0.16	-0.44		-0.33	-0.03	-0.04
Clicks	0.16	0.83	0.22		-0.37	0.07	-0.18
ClicksWOBooks	0.18	0.79	0.25		0.13	0.02	-0.24
UniqueURLs	0.04	0.76	0.08		-0.05	0.12	0.09
CompletionTime	0.05	0.57	0.08		0.53	0.08	0.34
MouseWOClicks	0.34	0.18	0.85		-0.11	0.14	0.06
Mouseovers	0.16	0.40	0.82		-0.09	0.07	-0.02
Paginations	-0.09	0.18	0.78		0.01	-0.09	0.10
ScrollDistance	0.36	-0.06	0.77		-0.03	0.22	0.12
AvgTimeBWEvents	-0.26	-0.05	-0.07		0.83	-0.03	0.31
Bookmarks	-0.02	0.27	-0.07		-0.78	-0.01	0.09
TimeToFirstBook	0.06	0.19	-0.17		0.70	-0.12	0.22
QuestionQueries	0.02	0.08	0.13		0.01	0.83	-0.08
AvgQueryLength	0.01	0.10	0.03		-0.09	0.82	0.10
TimeToFirstClick	0.04	-0.02	0.02		0.12	0.06	0.82
Avg1stClickTime	0.05	-0.13	0.34		0.30	-0.04	0.70

Study/dependent variable	AbandQ	AbandC	DeepSERP	Pace	NLQs	SlowC	Effort	
Study 1								
workload	.32***	.27**	.26**	.52***	.19*	.24**	_	
Study 2								
focused attention	ns	_	ns	ns	ns	-	ns	
reward	08**	_	ns	ns	ns	-	11***	
aesthetic appeal	05**	_	ns	ns	ns	-	ns	
perceived usability	18***	_	12***	ns	ns	_	21***	
Study 3								
difficulty	.13***	.23***	.15***	ns	ns	ns	.10*	
time pressure	.10**	.23***	ns	.13**	ns	ns	.14***	
knowledge increase	ns	ns	ns	.13 ($p = .052$)	ns	ns	ns	

- Multi-level modeling (think: regression)
- Results consistent with prior work

Study/dependent variable	AbandQ	AbandC	DeepSERP	Pace	NLQs	SlowC	Effort
Study 1							
workload	.32***	.27**	.26**	.52***	.19*	.24**	_
Study 2							
focused attention	ns	-	ns	ns	ns	-	ns
reward	08**	-	ns	ns	ns	_	11***
aesthetic appeal	05**	_	ns	ns	ns	-	ns
perceived usability	18***	_	12***	ns	ns	-	21***
Study 3							
difficulty	.13***	.23***	.15***	ns	ns	ns	.10*
time pressure	.10**	.23***	ns	.13**	ns	ns	.14***
knowledge increase	ns	ns	ns	.13 ($p = .052$)	ns	ns	ns

• Every component had a sig. <u>positive</u> effect on workload

Study/dependent variable	AbandQ	AbandC	DeepSERP	Pace	NLQs	SlowC	Effort
Study 1							
workload	.32***	.27**	.26**	.52***	.19*	.24**	_
Study 2							
focused attention	ns	-	ns	ns	ns	-	ns
reward	08**	-	ns	ns	ns	-	11***
aesthetic appeal	05**	_	ns	ns	ns	_	ns
perceived usability	18***	-	12***	ns	ns	-	21***
Study 3							
difficulty	.13***	.23***	.15***	ns	ns	ns	.10*
time pressure	.10**	.23***	ns	.13**	ns	ns	.14***
knowledge increase	ns	ns	ns	.13 ($p = .052$)	ns	ns	ns

 Several components had a sig. <u>negative</u> effect on reward, aesthetic appeal, and perceived usability

Study/dependent variable	AbandQ	AbandC	DeepSERP	Pace	NLQs	SlowC	Effort
Study 1							
workload	.32***	.27**	.26**	.52***	.19*	.24**	_
Study 2							
focused attention	ns	-	ns	ns	ns	_	ns
reward	08**	-	ns	ns	ns	_	11***
aesthetic appeal	05**	-	ns	ns	ns	_	ns
perceived usability	18***	_	12***	ns	ns	_	21***
Study 3							
difficulty	.13***	.23***	.15***	ns	ns	ns	.10*
time pressure	.10**	.23***	ns	.13**	ns	ns	.14***
knowledge increase	ns	ns	ns	.13 ($p = .052$)	ns	ns	ns

 Several components had a sig. <u>positive</u> effect on difficulty and time pressure

Study/dependent variable	AbandQ	AbandC	DeepSERP	Pace	NLQs	SlowC	Effort
Study 1							
workload	.32***	.27**	.26**	.52***	.19*	.24**	_
Study 2							
focused attention	ns	-	ns	ns	ns	-	ns
reward	08**	-	ns	ns	ns	_	11***
aesthetic appeal	05**	-	ns	ns	ns	_	ns
perceived usability	18***	_	12***	ns	ns	_	21***
Study 3							
difficulty	.13***	.23***	.15***	ns	ns	ns	.10*
time pressure	.10**	.23***	ns	13**	ns	ns	.14***
knowledge increase	ns	ns	ns	.13 (p = .052)	ns	ns	ns

- Pace had a <u>marginally</u> sig. <u>positive</u> effect on knowledge increase
- Participants perceived greater knowledge gains when they searched slower (spent more time reading pages)

Conclusions

- PCA can help us:
 - interpret behavioral measures
 - study behavioral <u>phenomena</u> and perceptions
- Behavioral measures can be ambiguous (suggest multiple phenomena)
- Using PCA, ambiguous measures can be interpreted based on their correlations with other (<u>more interpretable</u>) measures
- Behavioral measures can "mean" different things depending on the experimental design





Thank you! Questions?